Proposal for Congressional Districts 14, 15, & 16 in Northern Manhattan and The Bronx

#### Northern Manhattan and West Bronx

#### **Coalition for Fair Representation**

Tot

Hisp

Asn

Nat

Oth

18+

Wh

Hisp Asn

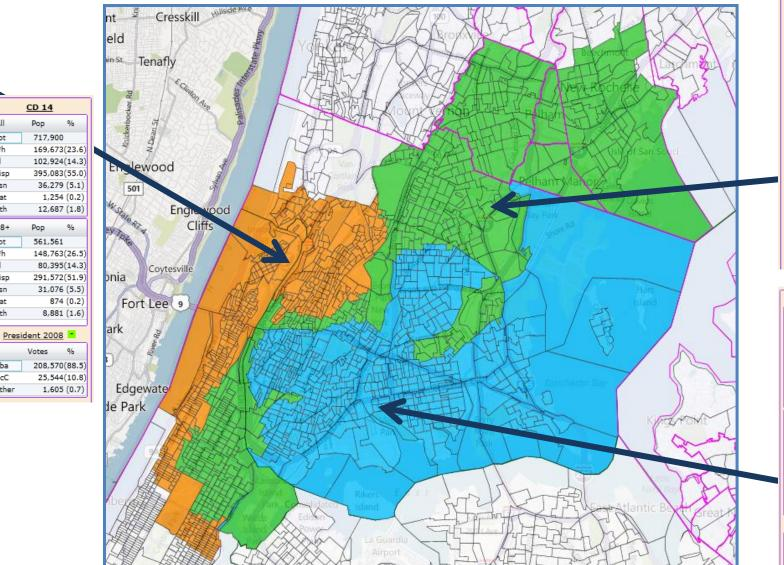
Nat

Oth

Oba

McC

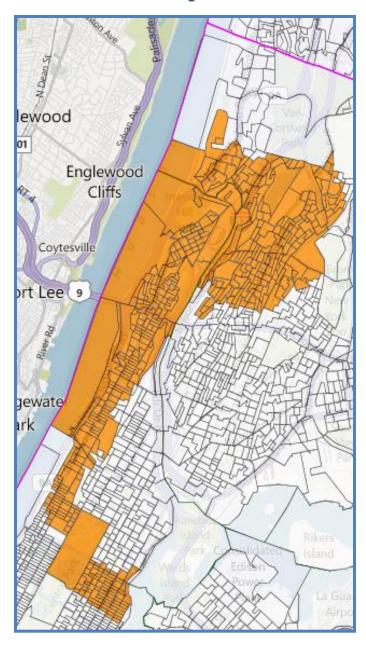
Other



	CD 15
All	Pop %
Tot	717,626
Wh	93,756(13.1
BI	338,921(47.2
Hisp	242,093(33.7)
Asn	24,343 (3.4)
Nat	1,926 (0.3)
Oth	16,587 (2.3)
18+	Pop %
Tot	546,847
Wh	81,077(14.8
Bl	260,919(47.7
Hisp	171,935(31.4
Asn	19,605 (3.6)
Nat	1,398 (0.3)
Oth	11,913 (2.2)
Pres	ident 2008 -
	Votes %
Oba	227,561(90.7
McC	22,362 (8.9)
Other	938 (0.4)
	530 (0.4)
	CD 16
All	CD 16 Pop %
All Tot	CD 16 Pop % 718,039
All Tot Wh	CD 16 Pop % 718,039 72,663(10.1)
All Tot Wh	CD 16  Pop %  718,039  72,663(10.1) 189,385(26.4)
All Tot Wh Bl	CD 16  Pop %  718,039  72,663(10.1) 189,385(26.4) 421,296(58.7)
All Tot Wh Bl Hisp Asn	CD 16 Pop % 718,039 72,663(10.1) 189,385(26.4) 421,296(58.7) 21,105 (2.9)
All Tot Wh Bl Hisp Asn Nat	CD 16 Pop % 718,039 72,663(10.1) 189,385(26.4) 421,296(58.7) 21,105 (2.9) 1,774 (0.2)
All Tot Wh Bl Hisp Asn Nat Oth	CD 16  Pop %  718,039  72,663(10.1) 189,385(26.4) 421,296(58.7) 21,105 (2.9) 1,774 (0.2) 11,816 (1.6)
All Tot Wh Bl Hisp Asn Nat Oth	CD 16  Pop % 718,039 72,663(10.1) 189,385(26.4) 421,296(58.7) 21,105 (2.9) 1,774 (0.2) 11,816 (1.6) Pop %
All Tot Wh Bl Hisp Asn Nat Oth 18+	CD 16 Pop % 718,039 72,663(10.1) 189,385(26.4) 421,296(58.7) 21,105 (2.9) 1,774 (0.2) 11,816 (1.6) Pop % 520,943
All Tot Wh Bl Hisp Asn Nat Oth 18+ Tot Wh	CD 16 Pop % 718,039 72,663(10.1) 189,385(26.4) 421,296(58.7) 21,105 (2.9) 1,774 (0.2) 11,816 (1.6) Pop % 520,943 61,764(11.9)
All Tot Wh Bl Hisp Asn Nat Oth 18+ Tot Wh Bl	CD 16  Pop %  718,039  72,663(10.1) 189,385(26.4) 421,296(58.7) 21,105 (2.9) 1,774 (0.2) 11,816 (1.6)  Pop %  520,943 61,764(11.9) 137,768(26.4)
All Tot Wh Bl Hisp Asn Nat Oth 18+ Tot Wh Bl Hisp	CD 16  Pop %  718,039  72,663(10.1) 189,385(26.4) 421,296(58.7) 21,105 (2.9) 1,774 (0.2) 11,816 (1.6)  Pop %  520,943 61,764(11.9) 137,768(26.4) 295,787(56.8)
All Tot Wh Bl Hisp Asn Nat Oth  18+ Tot Wh Bl Hisp Asn	CD 16  Pop %  718,039  72,663(10.1) 189,385(26.4) 421,296(58.7) 21,105 (2.9) 1,774 (0.2) 11,816 (1.6)  Pop %  520,943 61,764(11.9) 137,768(26.4) 295,787(56.8) 16,087 (3.1)
All Tot Wh Bl Hisp Asn Nat Oth 18+ Tot Wh Bl Hisp Asn Nat	CD 16  Pop % 718,039 72,663(10.1) 189,385(26.4) 421,296(58.7) 21,105 (2.9) 1,774 (0.2) 11,816 (1.6)  Pop % 520,943 61,764(11.9) 137,768(26.4) 295,787(56.8) 16,087 (3.1) 1,144 (0.2)
All Tot Wh Bl Hisp Asn Nat Oth 18+ Tot Wh Bl Hisp Asn Oth Oth	CD 16 Pop % 718,039 72,663(10.1) 189,385(26.4) 421,296(58.7) 21,105 (2.9) 1,774 (0.2) 11,816 (1.6) Pop % 520,943 61,764(11.9) 137,768(26.4) 295,787(56.8) 16,087 (3.1) 1,144 (0.2) 8,393 (1.6)
All Tot Wh Bl Hisp Asn Nat Oth 18+ Tot Wh Bl Hisp Asn Oth Oth	CD 16  Pop % 718,039 72,663(10.1) 189,385(26.4) 421,296(58.7) 21,105 (2.9) 1,774 (0.2) 11,816 (1.6) Pop % 520,943 61,764(11.9) 137,768(26.4) 295,787(56.8) 16,087 (3.1) 1,144 (0.2) 8,393 (1.6) ident 2008
All Tot Wh Bl Hisp Asn Nat Oth Tot Wh Bl Hisp Asn Tot Wh Coth Hisp Asn Nat Oth Pres	CD 16  Pop % 718,039 72,663(10.1) 189,385(26.4) 421,296(58.7) 21,105 (2.9) 1,774 (0.2) 11,816 (1.6) Pop % 520,943 61,764(11.9) 137,768(26.4) 295,787(56.4) 16,087 (3.1) 1,144 (0.2) 8,393 (1.6) Votes %
All Tot Wh Bl Hisp Asn Nat Oth 18+ Tot Wh Bl Hisp Asn Oth Oth Oth	CD 16  Pop % 718,039 72,663(10.1) 189,385(26.4) 421,296(58.7) 21,105 (2.9) 1,774 (0.2) 11,816 (1.6) Pop % 520,943 61,764(11.9) 137,768(26.4) 295,787(56.8) 16,087 (3.1) 1,144 (0.2) 8,393 (1.6) ident 2008

648 (0.3)

Other



## **Congressional District 14th**

<u>CD 14</u>			
All	Pop	%	
Tot	717,9	00	
Wh	169,6	73(23.6)	
Bl	102,9	24(14.3)	
Hisp	395,0	83(55.0)	
Asn	36,2	79 (5.1)	
Nat	1,2	54 (0.2)	
Oth	12,6	87 (1.8)	
18+	Pop	%	
Tot	561,5	61	
Wh	148,7	63(26.5)	
Bl	80,3	95(14.3)	
Hisp	291,5	72(51.9)	
Asn	31,0	76 (5.5)	
Nat		74 (0.2)	
Oth	8,8	81 (1.6)	
President 2008			
Votes %			
Oba	208,5	70(88.5)	
McC	25,5	44(10.8)	
Other	1,6	05 (0.7)	

#### Northern Manhattan and West Bronx

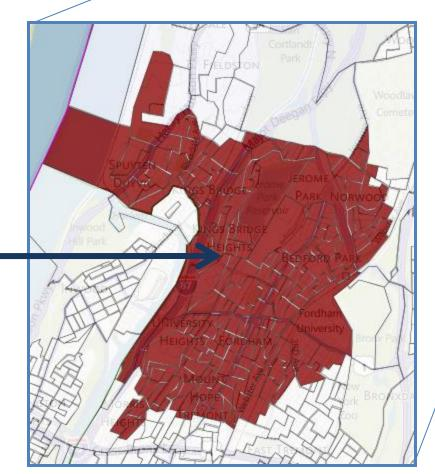
#### **Coalition for Fair Representation**

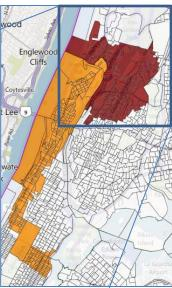
District in Manhattan - 57.45%

District in the Bronx - 42.55%

District In Westchester - 00.00%

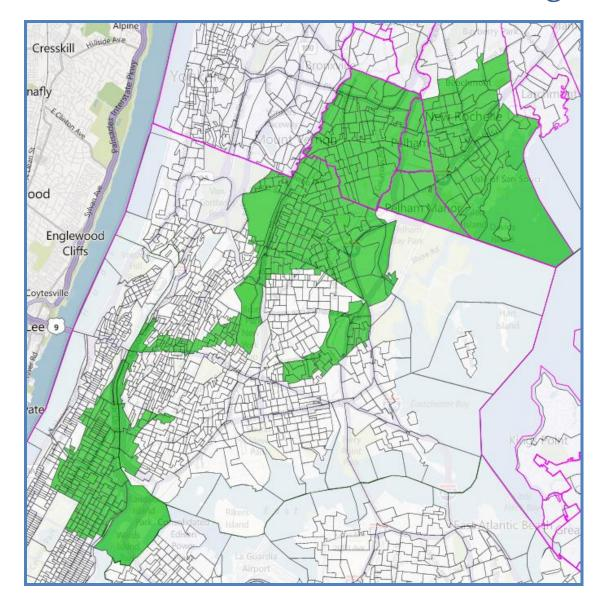
All	Pop	%		
Tot	305,499			
Wh	35,3	35,357(11.6)		
Bl	58,443(19.1)			
Hisp	192,1	192,117(62.9)		
Asn	13,9	42 (4.6)		
Nat		63 (0.2)		
Oth	4,9	77 (1.6)		
18+	Pop	%		
Tot	222,9	85		
Wh	30,5	80(13.7)		
Bl	43,4	10(19.5)		
Hisp		76(60.2)		
Asn	10,9	05 (4.9)		
Nat	4	11 (0.2)		
Oth	3,5	03 (1.6)		
President 2008				
	Votes	%		
Oba	68,1	76(88.9)		
McC	8,1	74(10.7)		
Other	3	25 (0.4)		

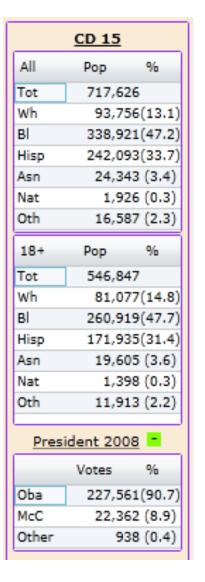




Congressional District 14th

### Congressional District 15<sup>th</sup>

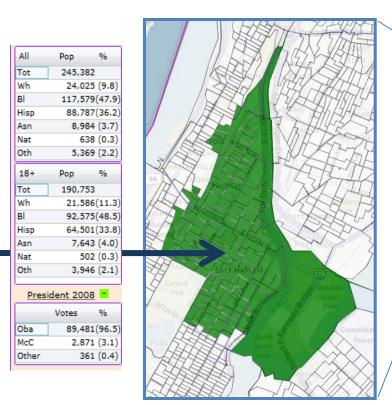


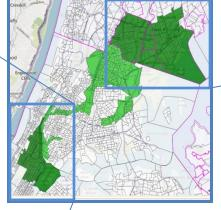


District in Manhattan - 34.19%

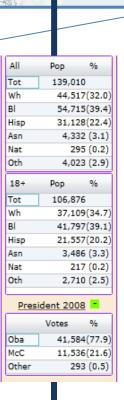
District in the Bronx - 46.44%

District In Westchester - 19.37%

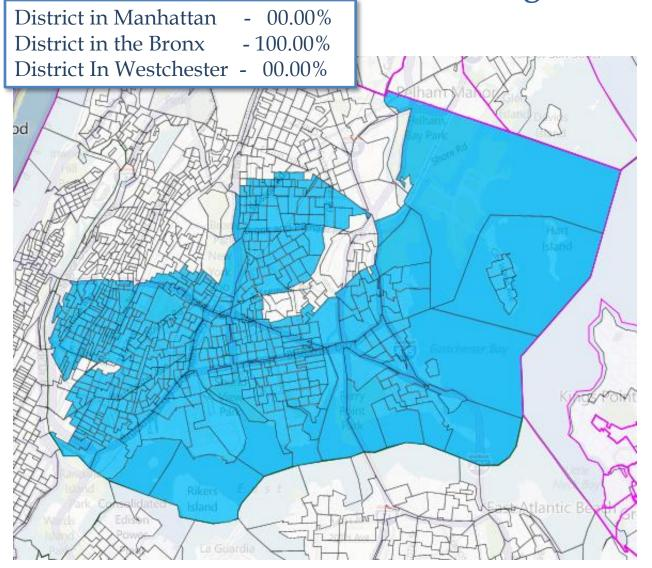








### **Congressional District 16th**



CD 16					
All	Pop	%			
Tot	718,03	39			
Wh	72,66	3(10.1)			
Bl	189,38	35(26.4)			
Hisp	421,29	96(58.7)			
Asn	21,105 (2.9)				
Nat	1,774 (0.2)				
Oth	11,81	16 (1.6)			
18+	Pop	%			
Tot	520,94	13			
Wh	61,76	54(11.9)			
Bl	137,76	8(26.4)			
Hisp	295,78	37(56.8)			
Asn	16,08	37 (3.1)			
Nat	1,14	14 (0.2)			
Oth	8,39	3 (1.6)			
President 2008					
Votes %					
Oba	165,11	15(87.7)			
McC	22,508(12.0)				
Other	64	18 (0.3)			